Your new kitchen begins HERE...

HELPFUL NUMBERS

The approximate size	e of my kitche	en space is:	length	width
Ceiling height from fl	oor:	ft	in.	
Height from floor to s	soffits:	ft	in.	
Soffit depth:	ft.	in.		

APPLIANCES & LIGHTING

Information about your appliances and lighting, including whether or not you will be purchasing them brand new, will help your designer as they lay out your new kitchen.

	NEW OR OLD	SIZE (H X W X D)	BRAND	MODEL #
RANGE				
Free-Standing				
Separate Cook Top				
Separate Oven (built-in)				
MICROWAVE				
Countertop / Free-Standing				
Built-In to Cabinet				
Above Range w/ Hood				
SINK				
Single Bowl				
Double Bowl				
DISHWASHER				
Built-In				
REFRIGERATOR				
Side-By-Side				
French Door				
Top Mount Freezer				
Bottom Mount Freezer				
Built-In				
LIGHTING				
Pendants			N/A	N/A
Over or Under Cabinet Lights			N/A	N/A
Ceiling Can Lights			N/A	N/A

name

address


	<u> </u>							
								L
								L
								-
								L

2207 US Rte 12 | Spring Grove, IL 60081 | (815) 581-3212 | KLMKitchensBathsFloors.com



email

phone



KLM KITCHENS | BATHS | FLOORS

KITCHEN PLANNING GUIDE



This guide is intended to help you begin envisioning your new kitchen. Whether you have been planning and researching for weeks, months, or even years, or you have just begun to think about it, this guide will help you - and us - get one step closer to creating the kitchen of your dreams!







2207 US Rte 12 | Spring Grove, IL 60081 | (815) 581-3212 | KLMKitchensBathsFloors.com

KLM KITCHENS | BATHS | FLOORS



PROJECT INFORMATION Describe your project: □ Building a new home □ Remodeling or renovating an existing kitchen □ Building an addition onto a home Which kitchen elements are you considering updating/changing? (check all that apply) □ Appliances □ Lighting Flooring □ Cabinets \Box Backsplash \Box Hardware \Box Sink and/or fixtures Countertops **Special considerations regarding your new kitchen include:** (check all that apply) □ Kid friendliness □ Entertaining large parties □ Growing with me and functioning for me as I age □ Accommodating household paperwork (i.e. mail, daily planner, office supplies) □ Hiding my everyday small appliances (i.e. coffee pot, toaster) □ Storing specialized or bulky equipment (i.e. KitchenAid mixer) □ Pet friendliness □ Pantry size / food storage Other : _ TIME AND BUDGET

When would you like to begin your kitchen project? When would you like your project to be completed? What is your planned investment for this project? □ \$5-10,000 □ \$10-20,000 □ Over \$20,000

How do you plan to complete your project?

DIY - I want to buy factory-direct products from KLM. I want to use KLM's turn-key remodel service.

COUNTERTOP MATERIAL

- \Box No preference or undecided.
- Granite Durable with plenty of character. Unique grains, colors and customizable finishes. 15 year warranty (no maintenance or sealing needed).
- □ Quartz Consistent in color. Stain and scratch resistant.
- □ Quartzite Naturally strong. Resists heat. Difficult to stain. Generally found in white/gray tones.
- □ Solid Surface Plenty of color options with easy stain and scratch removal.
- □ Butcher Block Offers the natural beauty and warmth of wood. Softer than tile, stone and metal. Requires periodic resealing.
- □ Laminate Easy to clean. Consistent colors and patterns. Customizable colors. Not as durable.

□ Other:

HARDWARE **TYPE** (check all that you like)

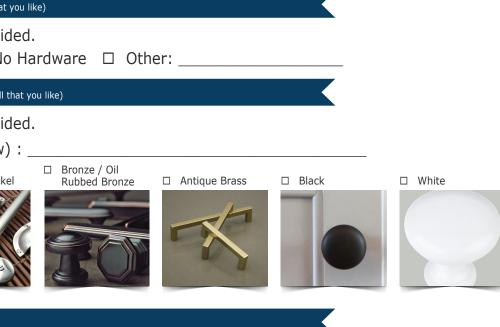
- \Box No preference or undecided.
- □ Knobs □ Pulls □ No Hardware □ Other:

HARDWARE FINISH (check all that you like)

- \Box No preference or undecided.
- \Box Other (not shown below) :

Polished Chrome
Brushed Nickel





CABINETRY WOOD TYPE

- \Box No preference or undecided.

- □ Cherry Tends toward elegant warm tones. Darkens considerably as it ages. Has a fine grain. □ Hickory - Heavy, dense wood that displays vibrant grain patterns and wide variation in color. □ Maple - Fine, uniform grain pattern. Tends toward lighter colorations.
- □ Rustic Alder Authentic warmth and charm. Displays visible knots, mineral, and color variation.
- □ Oak Very strong with open-grain pattern.
- □ Walnut Smooth and fine. Colors range from deep chocolate to light reddish-gray brown. □ Laminate - Wide variety of colors, patterns and textures. Stain-resistant and easy to clean.

CABINETRY **STYLE**

- \Box No preference or undecided.
- front frame that is covered by the door or drawer.)
- □ Frameless (full) Relies on thicker box construction for stability. Can only use full overlay doors. A European way of manufacturing cabinets that has become popular among American homeowners seeking simple, contemporary designs.
- □ Inset Doors and drawers fit inside of the cabinet face frame openings. Gives a full view of the cabinet frame, with only minimal spacing or gaps between cabinet components.


CABINETRY WOOD FINISH

 \Box No preference or undecided. 🗆 Light Medium





□ Framed - Traditional style of cabinetry built in America. Resembles a flat picture frame that is attached to the door front. Can be made with a partial or full overlay. (Overlay is the amount of

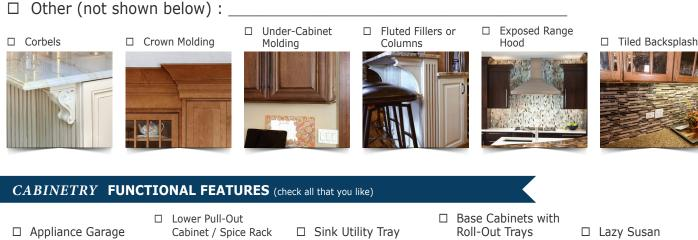


□ Painted (any color)



CABINETRY ACCENTS (check all that you like)

□ No preference or undecided



Lazy Susan



□ Plate Rack

□ Deep Base Drawers



CABINETRY DOOR STYLE (check all that you like)

- \Box No preference or undecided.
- \Box Other (not shown below):

Open Shelving dishes or creating a feeling of


□ Microwave Cabinet

(built-in microwave)

Shaker

Garbage and

Recycling Bins



nd contemporary design.



Glass Doors

seeded or leaded.

□ Distressed / Glazed □ Beadboard Variety of options include: Best for achieving an antique Cottage chic style where clear, frosted, textured, or rustic look.







□ Slab □ Raised Panel Great for displaying pretty Classic and simple 5-piece Simple and minimalist. Great Center of the frame is raised. Panel that appears to be set panel that works for traditional for contemporary and modern

□ Wine Rack or Wine

Fridge



center panel is made to look like traditional beadboard







□ Recessed Panel















2/10/2016 11:16:14 AM